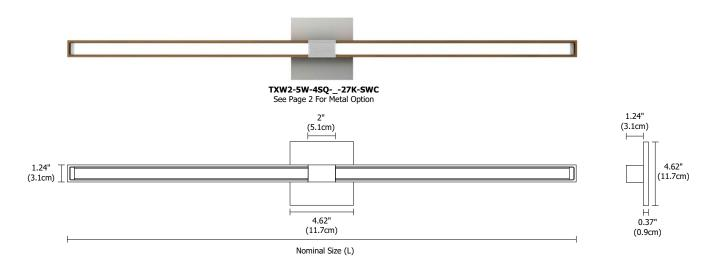
**DESIGNED BY GREGORY KAY** 



## **Description:**

Tie Stix Wall 2-Light features a direct flat, milky white lens with 100 degree beam spread. Channel is available in 5 wood and 5 metal finish options. Canopy and hardware are offered in 5 metal finishes. The fixture contain 85+ or 92+ CRI LEDS. Warm Dim options are 2700K (27D) or 3000K (30D) at 100% and dim to 2000K. Tie Stix is available in various increments from 15 to 70 inches and uses a 24VDC Class 2 electronic low voltage LED power supply (included). 4SQ canopy mounts to standard 4 inch square electrical box with round plaster ring. 2RE mounts to standard 4 inch electrical box with single gang plaster ring or single gang electrical box. 1RE mounts to Slim Profile Junction Box (included) in new construction applications. Power supply fits inside electrical box or Slim Profile Junction Box. Dimmable with an electronic low voltage dimmer. Fixture includes a 5 year warranty. ADA compliant.

### **Applications:**

Indoor Only - architectural lighting, task lighting, general lighting, retail

### Lamp: 50,000 hours Lamp Life

Version	Watts	Lumens		85+CRI	92+CRI	92+CRI	
	per Foot	per Watt	per Foot	22K, 35K, 40K, 57K	27K, 30K	27D, 30D	
5W	5W	54	270	•	•	•	

Lumen values are based on the 3000K LED test

## **Canopy and Hardware Finish:**



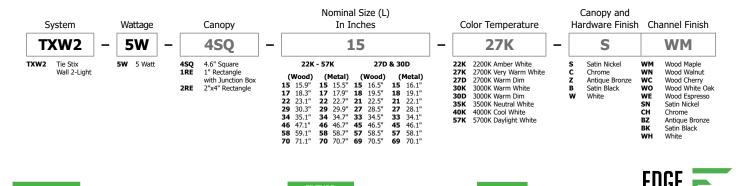


#### **Power Supply:**

120V input, 24VDC Class 2 output; electronic low voltage LED power supply (included)

## **Dimming:**

Dimmable with electronic low voltage dimmer:Legrand, Adorne ADTP703TU;Lutron: Diva DVELV-300P, Skylark SELV-300P, Maestro MAELV-600 and Radio Ra 2 dimmers recommended



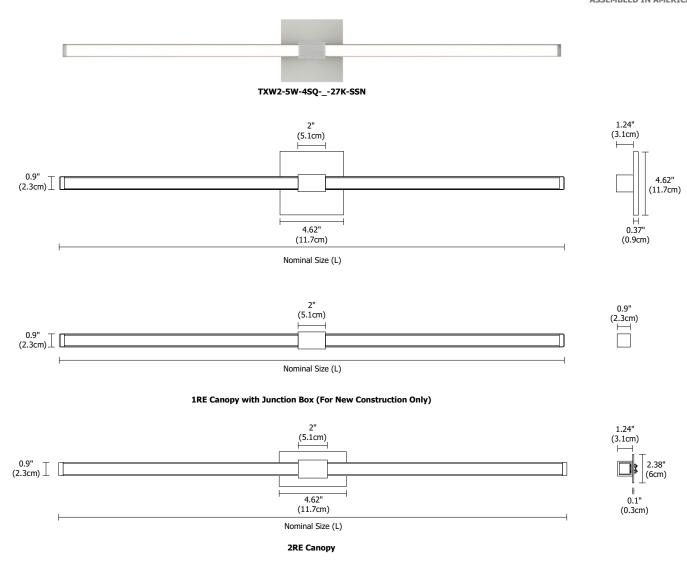
1718 W. Fullerton Ave. Chicago, IL 60614

P: 773.770.1195

F: 773.935.5613

www.edgelighting.com

4.05.17 ASSEMBLED IN AMERICA



# **TIE STIX WALL 2-LIGHT ACTUAL SIZE**

# 22K, 27K, 30K, 35K, 40K and 57K

## 27D and 30D

ORDERING CODE (NOMINAL SIZE)	WOOD CHANNEL OVERALL LENGTH (INCHES)	METAL CHANNEL OVERALL LENGTH (INCHES)		ORDEI COI (NOMINA
15	15.9	15.5		15
17	18.3	17.9		18
22	23.1	22.7		21
29	30.3	29.9		27
34	35.1	34.7		33
46	47.1	46.7		45
58	59.1	58.7		57
70	71.1	70.7		69

ORDERING CODE (NOMINAL SIZE)	WOOD CHANNEL OVERALL LENGTH (INCHES)	METAL CHANNEL OVERALL LENGTH (INCHES)
15	16.5	16.1
18	19.5	19.1
21	22.5	22.1
27	28.5	28.1
33	34.5	34.1
45	46.5	46.1
57	58.5	58.1
69	70.5	70.1

PROJECT: FIXTURE TYPE: DATE: LIGHTING