



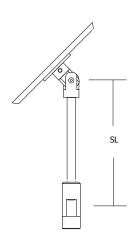
MP-4RD-SL2-SN

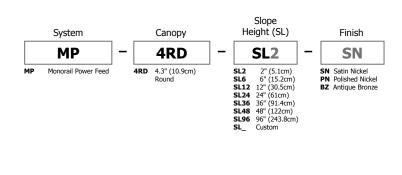
Sloped Ceiling Power Feed Canopies - Single Feed

The 4" round single feed power canopy mounts to a standard 4" electrical box with plaster ring or an octagon box and powers the rail in sloped ceiling applications. Pre-assembled power feed canopies are available up to 96". Use with corresponding sloped ceiling standoffs and Remote Transformers. Satin nickel, polished nickel or antique bronze finish.

Weight:

.55 lb (.25 kg)







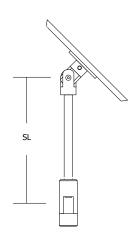
MPD-4RD-SL2-SN

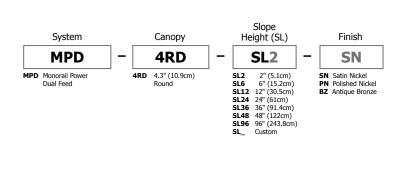
Sloped Ceiling Power Feed Canopies - Dual Feed

The 4" round dual feed power canopy mounts to a standard 4" electrical box with plaster ring or an octagon box and powers rails at the point where two feeds split in sloped ceiling applications. Pre-assembled power feed canopies are available up to 96". A pair of isolating connectors is included. Use with corresponding sloped ceiling standoffs and T-600-D12 transformer. Satin nickel, polished nickel or antique bronze finish.

Weight:

.55 lb (.25 kg)





EDGE