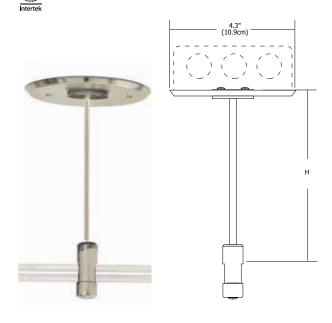
4" ROUND RIGID EXTENDED POWER FEED CANOPIES



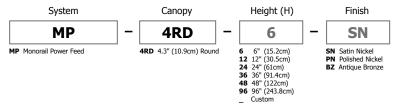
4" Round Rigid Extended Single Feed Power Canopy

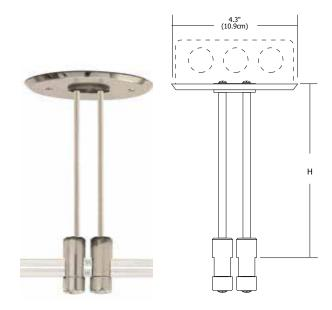
The 4" Round Rigid Extended Single Feed Power Canopy mounts to a standard 4" electrical box with plaster ring or an octagon box. Available in 6" (15.2cm), 12" (31cm), 24"(61cm), 36" (91cm), 48" (122cm), 96" (244cm) or custom heights (fill in inches for custom height). Use with corresponding rigid or adjustable standoffs and remote transformers: 12 volt - 60, 150, 175 or 300 watt; 24 volt - 300 or 600 watt. Satin nickel, polished nickel or antique bronze finish.

Rigid extended power feed canopies are pre-built and may be cut on location if desired.

Weight:

.95 lb (.43 kg)





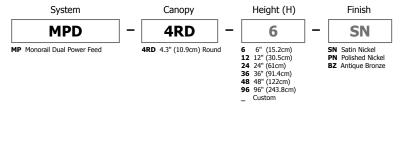
4" Round Rigid Extended Dual Feed Power Canopy

The 4" Round Rigid Extended Dual Feed Power Canopy mounts to a standard 4" electrical box with plaster ring or an octagon box at the point where the two feeds split. Available in 6" (15.2cm), 12" (31cm), 24" (61cm), 36" (91cm), 48" (122cm), 96" (244cm) or custom heights (fill in inches for custom height). A pair of isolating connectors is included. Use with corresponding rigid or adjustable standoffs and T-600-D12 remote transformer. Satin nickel, polished nickel or antique bronze finish.

Rigid extended power feed canopies are pre-built and may be cut on location if desired.

Weight:

1.1 lb (.05kg)



PROJECT:

www.edgelighting.com

LIG